

## TRANSPORTATION AND WAREHOUSING **SECTOR IN NEW BRUNSWICK**

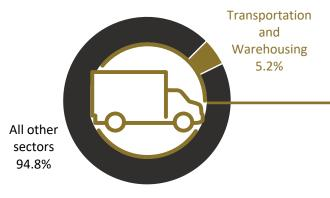
## **Current Business Environment**

#### Real GDP\*



**\$1.5 Billion** in 2019 A 7.5% increase from 2010

#### **Employment**



**18,900** in 2019 A 1.6% increase from 2010

### **Major Occupations**

5,200 - Transport truck drivers

A Profile of the

- 700 Material handlers
- 700 Mail, postal and related workers
- 600 Letter carriers
  - 600 Delivery and courier service drivers

# **Business Outlook (2018-2027)**

#### Real GDP\*



### **Employment**



#### **Job Openings**



#### Legend



Transportation and Warehousing sector



**New Brunswick** 



'Gross Domestic Product (GDP)

Canada



Male

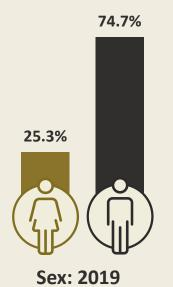


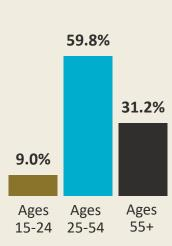
Female

The scope of this profile includes North American Industry Classification System (NAICS 2017) sectors 48-49.

## **Human Resources Profile**

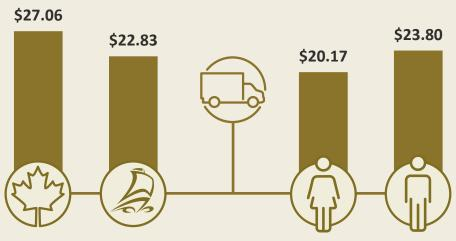
## **Employment Demographics**





Age: 2019

#### **Wage Comparison**



**Average Hourly Wage: 2019** 

**Employers 1,436** in 2019

# Regional Highlights

**Employed 18,900** in 2019

