

Types of Businesses

Hospitals

Ambulatory health care services

Nursing and residential care facilities

Social assistance (e.g. Child day-care services)

Source: Statistics Canada (NAICS)

Common Occupations

Registered nurses and registered psychiatric nurses

Nurse aides, orderlies and patient service associates

Early childhood educators and assistants

Licensed practical nurses

Social and community service workers

Source: Statistics Canada (2021 Census of Population)

Employment

63,600

12-Month Average (2024)



Source: Statistics Canada (LFS)

Real GDP


+2.0%

Annual Growth Rate, 2018 to 2023



Source: Statistics Canada (GDP by Industry)

N.B. 4.5% Canada 5.1% Source: Statistics Canada (JVWS)



Long-Term Outlook 2025 to 2034

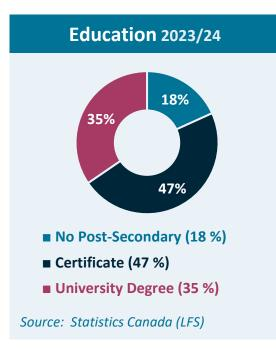
15,802 Retirements + **7,310** Change in

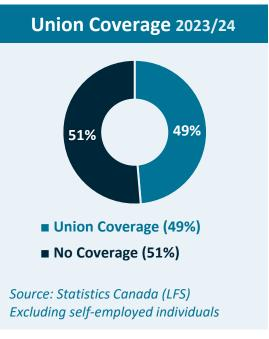
23,108

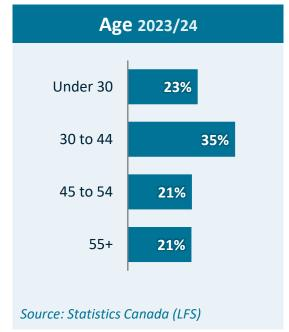
Change in Forecasted Demand Openings

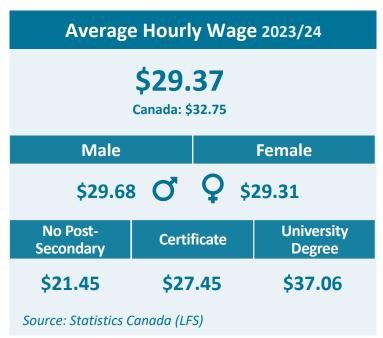
Source: GNB (PETL) & Stokes Economics

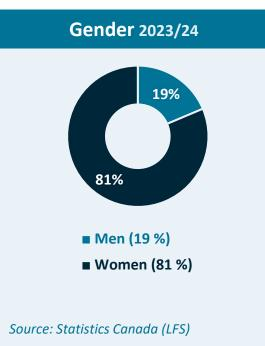
NBjobs.ca

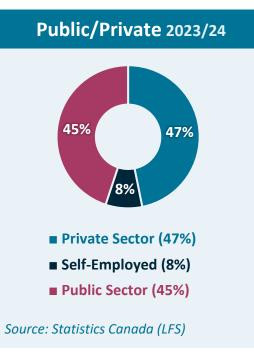












Regional **Employed Businesses** May 2021 Jun 2024 NE Northeast 360 11,525 Southeast 14,900 819 Southwest 12,645 599 Central 9,325 513 Northwest 5,635 201 *NE = Gloucester, Northumberland, Restigouche* SE = Albert, Kent, Westmorland SW = Saint John, Kings, Charlotte C = York, Sunbury, Queens NW = Madawaska, Victoria, Carleton Source: Statistics Canada (2021 Census of Population and Business Register)

^{*}Suppressed to meet the confidentiality requirements of the Statistics Act