

# NB SECTOR SNAPSHOT CONSTRUCTION

<b>Types of Businesses</b>	
----------------------------	--

Residential building construction

Non-residential building construction

Heavy and civil engineering construction

Specialty trade contractors

Source: Statistics Canada (NAICS)

## **Common Occupations**

Construction trades helpers and labourers

Carpenters

Electricians (except industrial and power system)

Heavy equipment operators

Construction managers

Source: Statistics Canada (2021 Census of Population)

Employment										
<b>33,900</b> 12-Month Average (2024)										
28.9k 24.3k	24.5k	24.9k	26.0k	24.9k	<b>23.4</b> k	29.2k	30.9k	33.9k		
2012 2015	016 JO	12 2026	2019	1020 25	, <sup>22, 2</sup> 5			,7 <sup>0</sup>		
Source: Statistics Canada (LFS)										

**Real GDP** 


+1.0%

Annual Growth Rate, 2018 to 2023




Source: Statistics Canada (GDP by Industry)

#### Job Vacancy Rate 2024



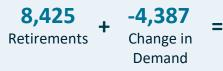
Source: Statistics Canada (JVWS)

# **Employer Optimism Q1 2025**



*Future outlook over the next 12 months Source: Statistics Canada (CSBC)* 

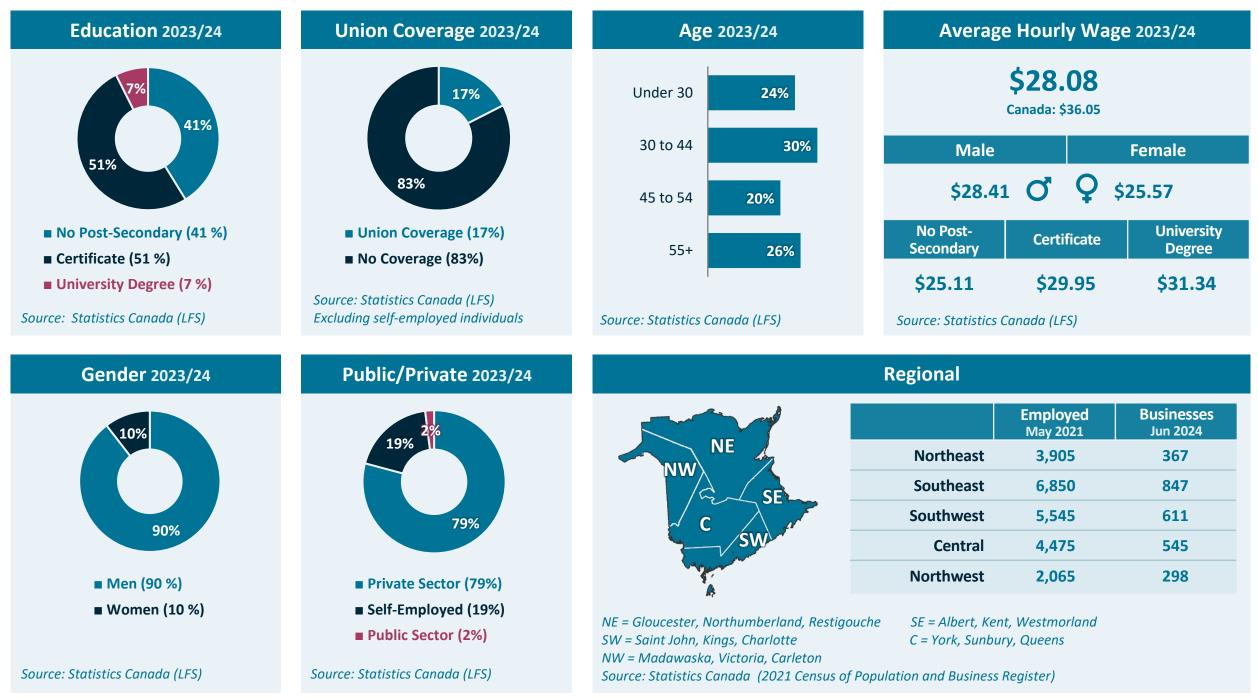
## Long-Term Outlook 2025 to 2034



4,039 Forecasted Openings

Source: GNB (PETL) & Stokes Economics





<sup>\*</sup>Suppressed to meet the confidentiality requirements of the Statistics Act